Hisense

Qingdao Hisense HVAC Equipment Co., Ltd. Hisense Tower, Qingdao, China

🚯 http://www.hisense-vrf.com 🛛 🔀 export@hisensehitachi.com 🛛 🖪 @HisenseVRFGlobal

🛗 Hisense VRF in Hisense VRF



* Design and specifications are subject to change without notice. Pictures and diagrams are for reference only and are subject to change without notice. All rights reserved by Qingdao Hisense HVAC Equipment Co., Ltd.



Reimagine your solution

Hisense

AIR TO WATER HEAT PUMP

Hi-Therma **Hi-Aquasmart**

GLOBAL HISENSE SINCE 1969

O Production Base **16**

R&D Center 16

O Branch of CAC 12





Official Sponsor of the Australian Open

Team Supplier to Red Bull Racing

Official Partner of UEFA EURO 2016 Hisense Group is a well-known large-scale electronic information industry group company. Based on technology and focusing on innovation-oriented culture, its scientific and efficient technological innovation system makes Hisense always be at the forefront of the counterparts. So far, Hisense has 16 production bases, 16 R&D centers and 12 Hisense CAC branches all over the world.





40+

Hisense CAC MANUFACTURING BASE

Qingdao Hisense HVAC Equipment Co., Ltd. is a wholly owned subsidiary of Qingdao Hisense Hitachi Air-conditioning Systems Co., Ltd., who is a joint-venture of Hisense and Hitachi (changed to Johnson Control Hitachi in 2015) and was established in 2003.

It integrates technology development for commercial and residential central air conditioners, product manufacturing, marketing and service as a whole. With the full support of all the shareholders such as Hisense and Johnson Control Hitachi, Hisense CAC is committed to becoming the market leader in the industry.

The best is always yet to come. We are constantly devoted ourselves to supply excellent products and service to our customers.







Air to Water Heat Pump System

ATW heat pump system is a ground breaking low energy system for cooling, heating and domestic hot water production, which delivers outstanding performance, even at extreme outdoor temperatures.

Absolute comfort with efficient and eco-friendly operation





CONTENTS

Heat Pump System Profile

Hi-Therma

Hi-Aquasmart

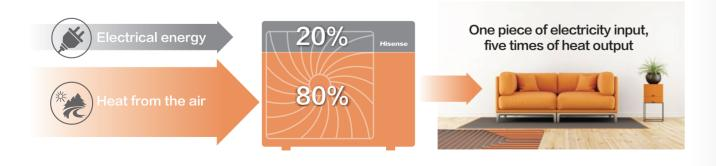
Accessories&Engineering Tools





The heat pump system is a device that transforms energy from the air, the soil and the water to useful heat. Compared with the conventional electrical heater and fossil fuel heater, the system is more energy–efficient, eco–friendly.

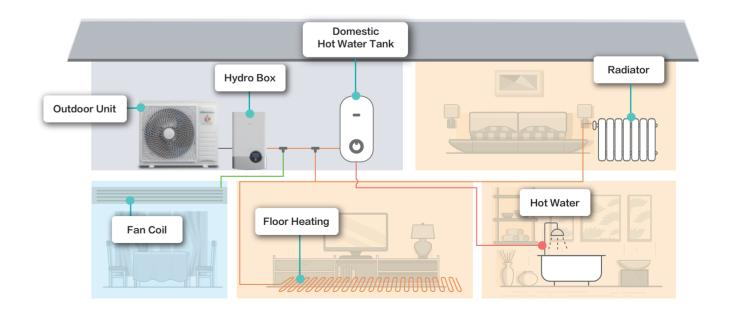
Thanks to the heat pump technology, the air to water heat pump system can be driven by a small amount of electric energy, extract renewable heat from the outside air, and then supply a large amount of heat to your home. The heat output is great– er than the electricity input, thus the system is extremely high efficiency.



Prior to this, traditional heating systems mainly used fuels such as gas, oil, and coal but these fuels easily cause environmental pollution, emit large amounts of carbon dioxide into the air, and cause global climate changes. The air source heat pump system effectively reduces environmental pollution while maintaining high energy efficiency.



How do Air to Water Heat Pumps Work?





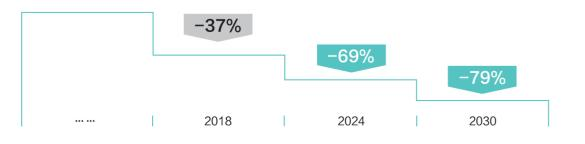


F-Gas Regulation

European regulation F–GAS (517/2014) came into force on 1st January 2015, in order to reduce greenhouse gas emissions. It aims to reduce the environmental impact of F–gases through the reduction of the amount of HFC (hydrofluorocar– bon) refrigerant used in cooling and heating systems.

The regulation 517/2014 prescribes a phase-down of HFCs, where the quantities of HFCs that are placed on the market are gradually reduced through the allocation of quotas by the European Commission. The phase-down targets are expressed in CO₂ equivalents (= kg x GWP- Global Warming Potential) and aim to reduce HFC consumption by 79% in 2030.

Consumption of HFC compared to CO2 equivalent tonnes



KEYMARK Certifcate

The Heat Pump KEYMARK is a voluntary, independent European certification mark (ISO type 5 certification) for all heat pumps, combination heat pumps and hot water heaters (as covered by Ecodesign, EU Regulation 813/2013 and 814/2013).

It is based on independent, third party testing and demonstrates compliance with product requirements as set in the Heat Pump KEYMARK scheme rules and with efficiency requirements as set by Ecodesign.

The Heat Pump KEYMARK scheme is owned by the European Committee for standardization (CEN). The certificates are granted by independent Certification Bodies to products fulfilling all requirements of the scheme.

Check all our certified heat pumps on: www.heatpumpkeymark.com





O O O Hi-Therma Series Se





Product Lineup Overview

Series	Hi-Th	nerma
Туре	Split	Monobloc
Diagram		
Refrigerant Type	R32	R32
Line-up	4.4/6.0/8.0kW	4.4/8.0kW
Application		
Energy Label Space Heating 35℃	A+++	A+++
Energy Label Space Heating 55℃	A++	A++
Benefit	A+++ energy efficiency Stable heating under -25°C 60°C leaving water Two separate temp. cycles APP smart control Visual display of energy consumption Centralized control for different water cycles and individual control for rooms Suitable for different complex application scenarios	A+++ energy efficiency Stable heating under -25°C 60°C leaving water Two separate temp. cycles APP smart control Visual display of energy consumption Centralized control for different water cycles and individual control for rooms Suitable for different complex application scenarios Easy installation without refrigerant operation













High Efficiency and Excellent Performance



R32 Eco-friendly refrigerant

Adopting refrigerant R32 show a drastic reduction in the value of Global Warming Potential (GWP).



75℃ domestic hot water

Max. 75°C hot water can be generated in the water tank, achieving sterilization.

High Intelligence



Smart App control

Remotely control the system anytime and anywhere.



 \bowtie

Smart grid interlock

The system's potential can

be maximised by connecting

and PV enabled

to Smart Grid or PV.

A+++ energy efficiency

Energy efficiency class up to Can be interlocked with the A+++ in a scale from A+++ solar thermal system and the to D, with better efficiency & boiler value for low temperature applications.

0

High-efficiency

monitoring, achieving

It is featured with water flow

variable water flow control.

DC pump



Interlock with 3rd -25℃ stable party heat source operation

> Achieve stable operation even under extremely low temperature -25℃.



60℃ leaving water

> Up to 60℃ leaving water can be produced by the hydro box





User Convenience

Two separate temp. cycles

Achieve different water temp. for the floor heating and radiators.

¦ ¦ ¦ Max.7

7 rooms independent control

Max. 7 rooms independent control with our room thermostat and wall mounted temp, sensor.



Screed drying



Swimming pool heating

An automatic program for

Available for the swimming pool and with the lowest priority of the system.

Easy Installation and Maintenance



Hi-Checker

remotely.

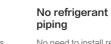


Long piping design

Long piping length enables flexible design and easy installation.



controllers.



Intelligent service tool and easy to maintenance

No need to install refrigerant pipes on site.









11 - -

drying out the screed during the construction of a house.





Night shift mode operation

This function can be activated through the controller

Low noise

operation

conveniently.

Night shift mode can be set freely.



Centralized control and individual control

Centralized control for different water cycles and individual control for max. 7 rooms.



Visual display of energy consumption

Energy consumption can be accessed through the

Auxiliary heating source works separately

The auxiliary heating source (like boilers, solar thermal) can start to work when heat pump malfunctions.



Water pressure and water flow monitoring

The water pressure and water flow can be monitored and displayed in real-time, convenient for commission.

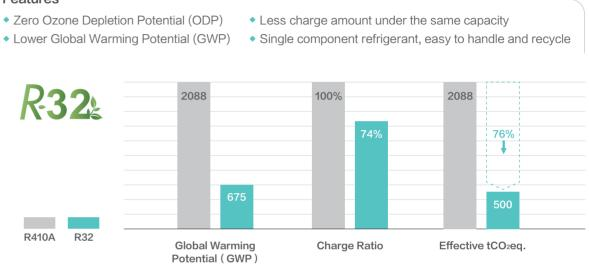


High Efficiency and **Excellent** Performance

Eco-friendly Refrigerant R32

R32 refrigerant contributes to meeting the F-gas regulation targets as described in EU regulation 517/2014. Hisense Hi-Therma heat pump system adopts R32 refrigerant, which is a perfect solution for attaining the new European CO2 emission targets.

Features



High Efficiency A+++

Hi-Therma offers the best and efficient solution for home heating and hot water supply. It has the top class A+++ energy classification under the low-temperature water condition, and A++ under the mid-temperature water condition, which ensures you make savings on your energy bills, reducing electricity consumption and the impact on the environment.

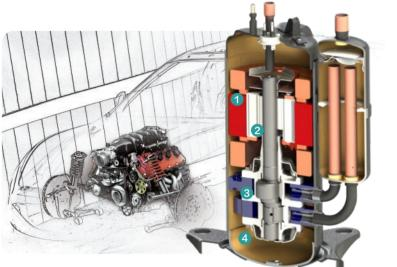


*Take AHW-060HCDS1, AHM-060HCDSAA as an example.

High-efficiency DC Inverter Compressor

A high–efficiency DC inverter twin rotary compressor is adopted. It features unique dual–pressure chamber design and symmetrical location, which can effectively reduce the vibration and noise and improve the compressor performance, especially the performance under low–frequency operation.

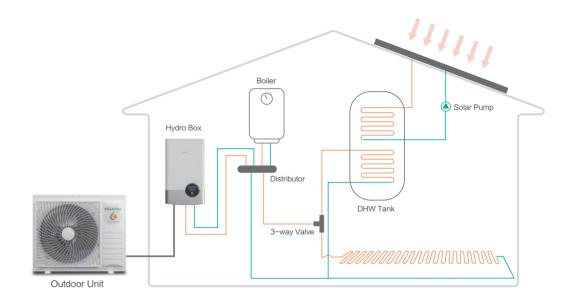
Moreover, the twin rotary compressor has a small lubricating oil injection volume with stable oil return, and comes with a gas-liquid separator, which makes the system more reliable.



- **1 High-efficiency motor** Optimize the motor design to improve compressor performance.
- 2 Optimized rotor design Lower the center of gravity of the compressor to reduce the noise and vibration.
- **3** Flat mechanism design Improve the volumetric efficiency and the total performance.
- Screw interactive fastening Improve fastening effect and reduce deformation of the core.

Interlock with 3rd Party Heat Source

Hi–Therma system can interlock with the 3rd party heat source, like the solar thermal and the boiler, to heat up the DHW tank. Thanks to the interlock design, both the user experience and energy efficiency can be optimized.

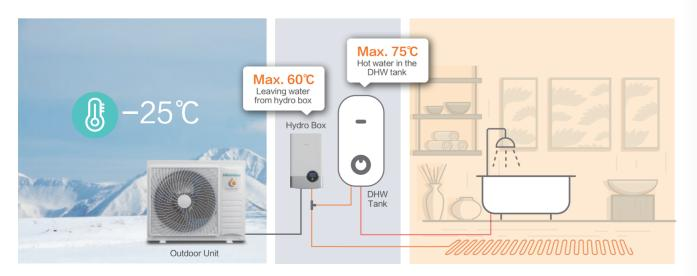


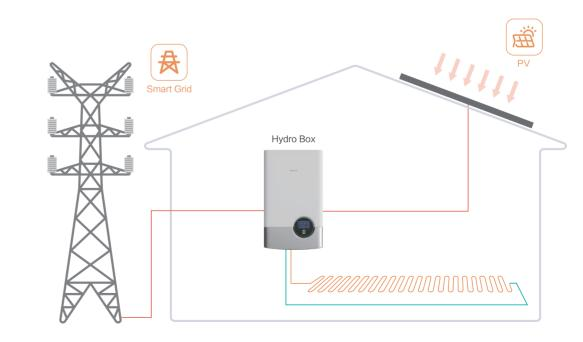
Smart Grid Interlock and PV Enabled


Hi–Therma system can be integrated into the smart grid, to achieve a low–cost operation required to meet carbon reduction targets. Also, the system can be integrated to the Photovoltaic(PV), saving energy through renewable sources. The system's potential can be maximised by connecting to Smart Grid or Photovoltaic(PV).

Wide Operation Range

Stable operation is guaranteed, even with outdoor temperatures as low as -25°C, effectively satisfying the heating demand in extremely cold areas. It can generate up to 60°C leaving water from the hydro box. Besides, the operation range of DHW is extended to 40°C, and the water inside the water tank can achieve max. 75°C, enabling effective sterilization.

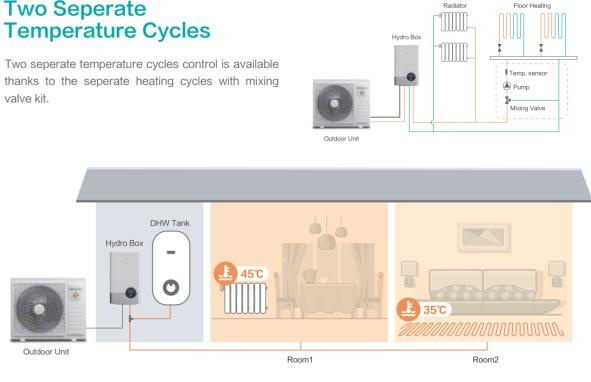






Two Seperate Temperature Cycles

valve kit.



Low Noise Operation


Low Noise Mode

The air to water heat pump system can work in low-noise operation mode for optimal user comfort, which can be achieved just by one touch in the controller or through the setting of input/output. Max.8 dB(A) can be reduced during this mode.

Night Shift Mode

Under the night shift mode, the operation period can be set according to users' demand freely. The sound pressure level can be reduced to 35dB(A)*.

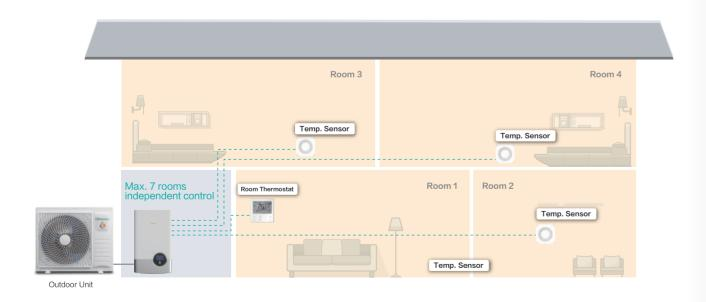
All these settings can be achieved in the controller or through the setting of input/output. *Take the unit AHW-044HCDS1 as an example.





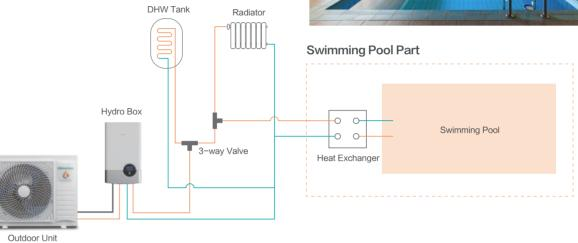
Up to 7 Independent Room Temperature Control

One system can realize independent temperature control of up to 7 rooms at the same time. Users can flexibly set the temperature of each room, which is more convenient and can also meet the diverse needs of customers.



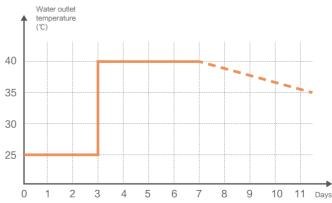
Swimming Pool Heating

Hi-Therma heat pump system can also achieve heating swimming pools. When the swimming pool operation is activated, the hot water will go into the swimming pool heat exchanger, allowing to heat the swimming pool water temperature to a comfortable water temperature between 24 and 33℃.




Screed Drying Function

Hi-Therma air to water heat pump unit has an automatic program for drying out the screed during the construction of a house with the floor heating underfloor. The screed drying process lasts for 7 days. In the first three days, the system operates with the outlet water temperature of 25 °C, and in the next four days, the system operates with the presetting maximum outlet water temperature.



AIR TO WATER HEAT PUMP





- Innovative streamlined appearance, exquisite, beautiful, and high integration.
- High-contrast high-definition color interface, bringing more intuitive and rich visual experience.

Cycle 1 🔘 🛛

∰ @ 35°C 00:06

ē (

Mode

2022/02/13 09:32 約 - 5℃ 🗟 🖻 🕀 萘 🗑 🗢

Rooms Favourite Menu

🚯 🔐 0.1Bar

Multiple control functions, bringing excellent human-computer interaction experience.

High Intelligence

All along, Hisense has demonstrated our core quintessence to the world: Advanced

30.0

30.0

26.0

Relying on the Beauty, Symmetry, Unity design style, Hisense integrates elements of individuality and balance in various places such as product shape, outline and trademark. Changes and upgrades can be seen everywhere, whether it is the position of buttons, the layout of display screen or the composition of components.



Premium design combines refinement and simplicity

We believe aesthetics should be combined with performance, from pattern to radian coordination, to embody the aesthetic meaning of "Square and Circle " in product design, and to deduce the balance of product appearance and the consistency of pleasure.



The energy consumption can be display intuitively in the controllers for precise energy management.



AIR TO WATER



All the heat sources, water cycles and individual rooms can be controlled through one controller.

Stylish Controller in Hydro Box

Excellent human-computer interaction experience

The hydro box has a built-in large colorful screen wired controller, which can be easily operated through the knob and the buttons, and all water cycles and rooms can be configured separately. The main interface can intuitively displays the settings of each water cycles and the current water temperature in real time. The LED light strip around the wire controller can intuitively indicate the current operating mode.

Light strip



Quick access

Quick access to frequent settings, including six items - lock, DHW boost, holiday, quiet mode, auto heat, night-shift mode. All these functions can be activated according to users' need.

Fluency of knob operation

All the operations can be accessed through the knob smoothly.

High-resolution colorful screen

The HD colorful screen delivers stunning and clear visual reference, enabling excellent user experience.

Proper interface zones

There are four functional zones, Cycle 1, Cycle 2, DHW, SWP. Each zone has intuitive parameter display, easy to check and set.

Easy operation

Just rotate the knob to quickly go through all the functions, no need to click other buttons, convenient and fluently.



Hisense

Quickly confirm the selection





General Features

- Installation Wizard with easy setting for all site configuration
- Support 10 languages(EN, DE, FR, PL, etc.)
- Direct visualization of energy consumption and running capacity
- Centralized control for different water cycles and individual control for rooms
- Alarm code and advanced parameter display, convenient for maintenance
- Weekly Timer and Holiday mode support.
- ECO/ Quiet/ Night shift mode fit for different user needs.

Installation Wizard-Quick to configure

When commissioning for the first time, the installation wizard will appear, and the users can make a smooth step-by-step configuration.





Colorful Touch Controller

Standard for Monobloc and optional for split



HSXM-FE01

- Sleek and elegant design
- Compact, measures only 90 × 90mm
- Intuitive touch-button control

General Features

- Installation Wizard with easy setting for all site configuration
- Support 10 languages(EN, DE, FR, PL, etc.)
- Direct visualization of energy consumption and running capacity
- Centralized control for different water cycles and individual control for rooms
- Alarm code and advanced parameter display, convenient for maintenance
- Weekly Timer and Holiday Mode support.
- ECO/ Quiet/ Night shift mode fit for different user needs.
- Suitable for a variety of installation methods, either exposed or concealed
- Physical button at the bottom for easy on/off and reset



Themes Setting

There are three themes in total, Day, Night and Auto, which can apply to different scenarios at different time, delivering a comfortable and balanced interface display.

Easy Installation

During the excelsior product design, we give full consideration to the convenience of installation. Thanks to the hanging panel, it's very convenient to install and disassemble. Besides, there is a built-in slot, flexible for wires routing.

AIR TO WATER HEAT PUMP







Room Thermostat

It can not only set the rooms' temperature, but also accurately link with hydro box, to feedback the room's load change in real time, ensuring comfortable indoor temperature and high-efficiency operation.



HSXE-VC04

- Sleek and elegant design
- Compact, measures only 86 × 86mm
- Intuitive touch-button control

General Features

- Compact body and stylish appearance
- Convenient room temp. & DHW setting
- Flat backboard, easy-to-install
- ECO/DHW boost/Timer(0.5-24h)

One-button Switch to DHW Setting

Users can switch to the domestic hot water mode setting with one touch to realize the control of the water system, which is very convenient, no need to do the setting in other controllers.



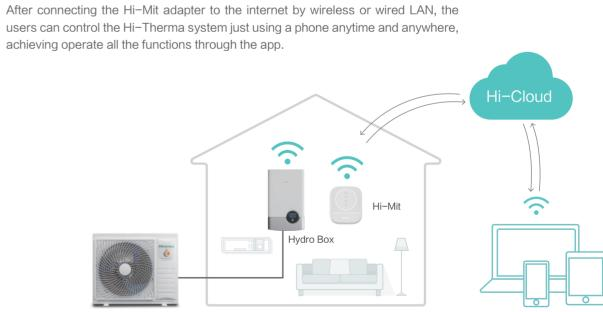


Smart APP Control


Hisense Smart APP control is for those who live their life on the go and who want to manage their heating system at anytime and anywhere.

How it works

achieving operate all the functions through the app.



Outdoor Unit



- Online repair report
- Multiple scenes setting
- Available on the App Store Download today Google Play

Specifications

Model	Power Supply	Max. Current	Power Input	Dimension	Net Weight
HCCS-H64H2C1M#01	DC 12V	1A	2.4W	91×117×31mm	0.14kg



Energy management

Hi-Mit provides intelligent energy management, which supporting daily, weekly and monthly electricity data viewing, and energy saving mode setting accordingly. It greatly facilitates the energy management.



AIR TO WATER HEAT PUMP

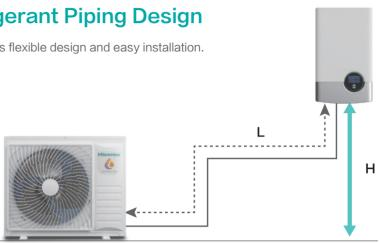






Flexible Refrigerant Piping Design

Long piping length enables flexible design and easy installation.



Max. piping length L: 45(50*1)m

*1 When the piping length is 50m, the ambient temperature of the outdoor unit shall be ≥ 10 °C, and the refrigerant charge of the unit shall be less than the max. refrigerant charge allowed by the unit. *2 When the outdoor unit is higher than the hydro box, the max. height difference is 30m, otherwise is 20m.

Convenient Maintenance for the Hydro Box

The position of the components in hydro box has been fully optimized, and the electrical box can be rotated 88°, which facilitates the maintenance of the parts behind the electrical box, and greatly simplifies the mainten nance. Besides, there is a hook on the outer sheet metal of the electrical box, and the controller can be conveniently hung during on-site maintenance.



Max. height difference H: 20/30*2m

Hi-Checker

Intelligent service tool, improve your service

Hi-Checker is a plug and play service tool, with which service engineers can access the system and monitor operation status or data, very convenient for system communication and maintenance. Besides, it features cloud-based management, easy to access operation status remotely.

Black Box Function













Powerful Chats

OTA Update

Different water cycles in multiple rooms control

Data Collection	Creater 1018	System NO.38 -	CODU .	RU W.M	- 5/04 1891064				e- fack
Data Recorder	Connection Status	Clobal Setting	· Indvidual 3	eirg					
Data List	Available Settin	45				Current Settings			
Oata Graph Change Obtaining Sys Operation control Systemic Circulation © File Loading	Switch	CTON_ON Admini_ON Room/1_S	_		санкандан 🛄		smonion 🕥		
ICW Conversion	Fanc	SWIMPOOL	0		CHHOF JANT				
Unit Information	flue Node	O Auto			C Ceel		() Hat		
E Load Memory Card Code Information Code Information	Temperature	DATI DATI		Toda Toda		145 547	7964 7968 eth. 22		

					2875/12/44 (525:55	DF	Ini Options - D
Checker (D.S	System NO.55 CEL	EU 814					H
Connection Stelas	orcir landikator			Name of Concession, Name	< 55	K K	
40		A A02		A 100	r .	A 100	r
ana jawa	APRP-000-ICOE1	1411	1.			CREDM	me
N.N 1989	Service Cardian	INDEX LOSS	8.24		a.	CR191	
Cire me	40.17	Classify		a .	e .	CREW	10 C
4011 Balls	DW	and a	nut.			C#2.9	10
en une		Sharpang State			18 °	CREM	me .
NLLAW .	Care Ki horber Careator	198	-			CREW	
NL COMP	FM	ver	-	<i>a</i> .	a.	CREW	1
100-1		14		1		CREW	
H.	12	24	10		10 C	CREME	me .
÷ 1	643	24	-	14		(82.9)	-
lasi Ke	44	TastP	18	144	-	+823+	288
Demand No.		39	28	**		1815	21
4		16	14	4	-	emant	-
N		Date:		al .		(813)	
tee .		9		-		e#435	1 C
ling .	*		× .		-	+815	
tile .	-	10,000	-		-	48154	-
		10,000	-	a.	a.	100101	-
ar .	-	PH	112			siller to	
-	38		P		-	det	
ne .		Others	146	14	*	48254	24
142		110	10	0. ett		(2) 21	-

Up to 130 parameters of the water system can be displayed intuitively.

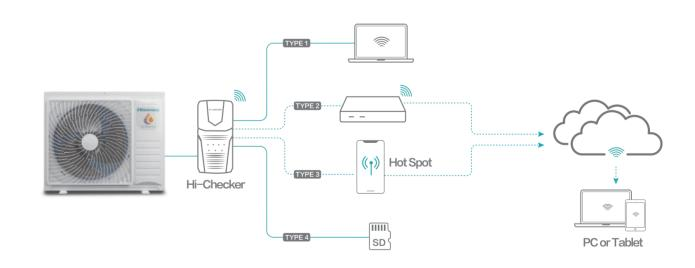
Easy to use

- · Compact size which allows high portability and space saving.
- Capable to slot in a 32G memory card for data collection and storage. Also the memory card and card reader are standard with Hi-Checker.
- Multiple choices of power supply types. It can be powered by the standard adapter (DC 5V), computers or power banks.
- Support OTA update, ensuring the software is always up to date.

Easy to access

4 ways to access the operation data

- directly through USB.
- anytime and anywhere.
- to remotely monitor the operation data when there is no stable Wi-Fi signal on site.
- so that all the operation data can be stored in the card for later analysis.



Specifications

Model	Size (L × W × H) mm	Net Weight (g)	Power Suppy
HCCS-H64H2C2M	138×68×28	130	5V500mA

AIR TO WATER HEAT PUMP



· Conventional connection type. The simplest and reliable way by just connecting the Hi-Checker to your computer

• Internet connection type. Be connected to a stable Wi-Fi signal to achieve operation data and status monitoring

Hotspot connection type. Be connected to a temporary hotspot signal from the smartphone, allowing the Hi-Checker

• SD card storage type. Hi-Checker equipped with SD card can be connected to the air conditioning system all the time,



Split

Hi-Therma Split unit is an air to water heat pump system that indoor unit and outdoor unit are separated. The indoor unit including plate heat exchanger, expansion tank,water pump ect. is located in the room, which can aviod water freezing problems.

High Efficiency and Excellent Performance



User Convenience



High Intelligence



Easy Installation and Maintenance







Outdoor Unit

Hydro Box



Stylish appearance Compact design Integrated panel Intuitive control interface Easy to hang to the wall

Drain pan High-precision pressure sensor Monitor the water pressure accurately



3-level electrical heater

1kW/2kW/3kW

DC large-flow pump Water flow monitoring

Plate heat exchanger High efficiency



Outdoor Unit Specification

	Мо	del			AHW-044HCDS1	AHW-060HCDS1	AHW-080HCDS1
	Power	Supply				AC10, 220~240V/50Hz	
		IWT/OWT	Capacity(Min./Nom./Max.)	kW	1.85 / 4.40 /7.00	1.95 / 6.00 /8.90	2.10/ 8.00 / 11.0
	OAT (DB/WB)	30/35℃	COP (Nom.)	-	5.10	5.00	4.90
	7/6℃	IWT/OWT	Capacity (Nom./Max.)	kW	4.40 / 6.00	6.00 / 7.50	8.00 / 9.00
		47/55℃	COP (Nom.)	-	3.00	3.05	2.80
Heating Operation		IWT/OWT	Capacity (Nom./Max.)	kW	4.40 / 5.00	5.30 /5.90	5.80 /7.30
	OAT (DB/WB)	30/35°C	COP (Nom.)	-	3.26	3.16	3.14
	-7/-8°C	IWT/OWT	Capacity (Nom./Max.)	kW	4.00/4.20	4.70 / 5.10	5.00/6.40
		47/55°C	COP (Nom.)	-	1.97	2.04	1.94
		IWT/OWT	Nominal Capacity	kW	4.40	5.00	6.00
	OAT (DB/WB)	12/7℃	EER	-	3.90	3.70	3.60
Cooling Operation	35/−℃	IWT/OWT	Nominal Capacity	kW	5.60	6.00	7.00
		23/18°C	EER	-	5.60	5.60	5.10
			SCOP	-	5.00	4.93	4.92
	Water Outlet 35℃	Seasonal S	Space Heating Efficiency(η s)	%	197	194	194
		Energy Rating		-	A+++	A+++	A+++
Space Heating			SCOP	_	3.23	3.33	3.42
	Water Outlet 55℃			%	126	130	134
		Energy Rating		_	A++	A++	A++
Sound Pressure*1	Norma	I Mode (Heat		dB(A)	47/47	48/47	50/47
			ating/Cooling)	dB(A)	39/39	42/42	43/43
ooding i rooodio			ating/Cooling)	dB(A)	35/35	38/38	39/39
Sound Power	-			dB(A)	61/61	62/61	64/61
oodild i owel		Normal Mode (Heating/Cooling) Condenser Fan Quantity			1	1	1
Fan		Air Flow R		 m ³ /h	2700	2700	2700
Max. Running Current				A	9.8	12	16.8
	Recommended			A	16	16	20
Outer Dimensions	Recommended	H×W>		mm	750×900×340	750 × 900 × 340	750 × 900 × 340
Packing Dimensions		H×W>		mm	807 × 1022 × 445	807 × 1022 × 445	807 × 1022 × 445
Facking Dimensions	Net Weight			kg	49.5	49.5	50.5
	Gross Weigh				53.5	53.5	54.5
	-		T	kg	00.0	R32	54.5
	Refrigeration Charge		Type Refere Shinmont		1.00		4.00
			Before Shipment	kg	1.23	1.23	1.26
			Gas Pipe	mm	Φ12.7	Φ12.7	Φ 15.88
	Piping			in.	1/2	1/2	5/8
Pofrigorating Installation			Liquid Pipe*2	mm	Φ6.35 (Φ9.53)	Φ 6.35 (Φ 9.53)	Φ6.35 (Φ9.53)
Refrigerating Installation		Min Distant	anath	in.	1/4 (3/8)	1/4 (3/8)	1/4 (3/8)
		Min. Piping l	-	m		3	
		Chargeless F		m	10	10	45 (50+3)
		Max. Piping	-	m	40	40	45 (50*3)
	Height difference between		ODU is Higher	m	30	30	30
	ODU and IDU		IDU is Higher	m	20	20	20
	Heating		or Ambient Temperature	°C(DB)		-25~35	
			et Water Temperature	°C		15~60	
Operation Range	DHW		or Ambient Temperature	°C(DB)		-25~40℃	
. 5-			et Water Temperature	°C		30~55(75*4)	
	Cooling		or Ambient Temperature	°C(DB)		5~46	
	oooning	Tan	k Water Temperature	°C		5~22	

Note:

*1:The above noise values are measured in the anechoic chamber without reflected echo, therefore the impact of the reflected echo must be taken into consideration at the scene.

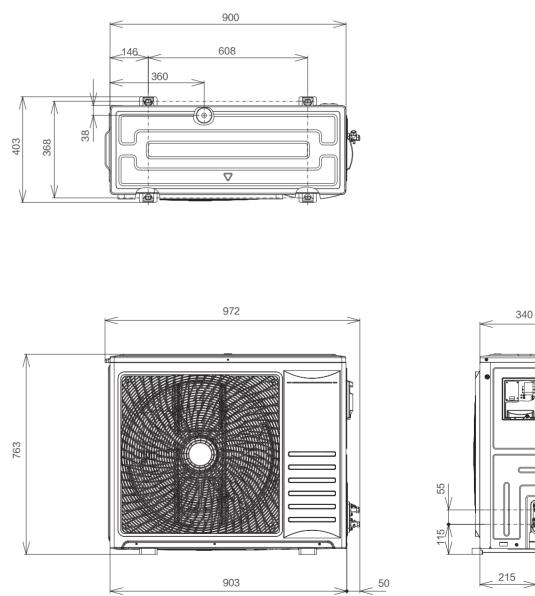
*2: The refrigerant gas and liquid piping size are different between outdoor and indoor unit, so refrigerant pipe adapters are required. Please refer to the installation manual for detailed information.

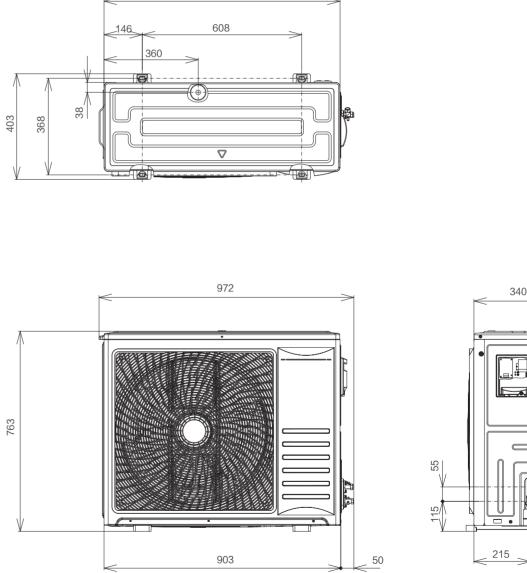
*3:The ambient temperature of the outdoor unit shall be >10°C, and the refrigerant charge of the unit shall be less than the maximum refrigerant charge allowed by the unit.

*4:When there is an DHW electric heater mounted in the DHW tank ,the setting temperature can reach 75°C.

The nominal heating and cooling capacities are based on the EN 14511 standard: Piping length 7.5 meters; Piping lift 0 meters.

OAT: Outdoor ambient temperature; IWT: Inlet water temperature; OWT: Outlet water temperature.







Dimensions

Unit: mm

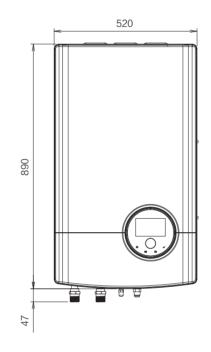


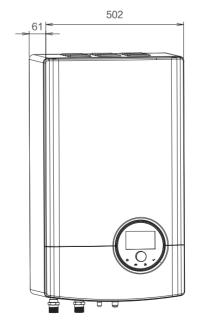
Hydro Box Specification

	Model		AHM-044HCDSAA	AHM-060HCDSAA	AHM-080HCDSAA			
Power Supply	_			AC10,220~240V/50Hz				
Nominal Water Flow	IWT: 30℃ / OWT: 35℃ ΔT: 5℃	m³/h	0.77	1.03	1.38			
١	Min. Water Flow	m³/h	0.50	0.60	0.60			
Pump	o Available Pressure	kPa	62	47	32			
	Number of speeds	-		Various speed				
A Class Pump	Max. Input Power	W	50	50	50			
S	Sound Pressure	dB(A)	28	28	28			
	Sound Power	dB(A)	42	42	42			
Max	x. Running Current	A		16(31*1)				
Re	commended Fuse	A	20(40*1)					
Outer Dimensions with connections	Height	mm	890×520×419	20 × 419 890 × 520 × 419 890				
Packing Dimensions	Height	mm	419×1160×650	419×1160×650	419×1160×650			
	Net Weight	kg	43.5	43.5	44.5			
	Gross Weight	kg	48.5	48.5	49.5			
	Connection Type	-		Flare nut connection				
	Gas Pipe	mm	Ф 12.7	Ф12.7	Φ15.88			
Refrigerating Installation	Gas File	in.	1/4	1/4	5/8			
	Liquid Pipe*2	mm	Φ6.35 (Φ9.53)	Φ6.35 (Φ9.53)	Φ6.35 (Φ9.53)			
	Liquid File	in.	1/4 (3/8)	1/4 (3/8)	1/4 (3/8)			
	Connection type	-		Flare nut connection				
Water Pipes Connection	Shutdown valves	mm (in.)		G 1" (male) - G 1" (male)				
water ripes Connection	Inlet pipe diameter	mm (in.)		G 1" (female)				
	Outlet pipe diameter	mm (in.)		G 1" (female)				



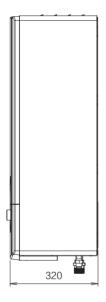
Note: *1: The value with * is the data when electric heater is working. *2:The refrigerant gas and liquid piping size are different between outdoor and indoor unit, so refrigerant pipe adapters are required. Please refer to the installation manual for detailed information.

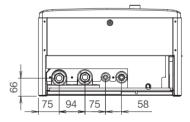




Dimensions

Unit: mm





Monobloc

Hi–Therma Monobloc unit is an air to water heat pump system that indoor unit and outdoor unit are combined as one module, which ensures all functions are achieved with a single outdoor unit. Therefore, there is no need for refrigerant piping work since Monobloc unit located outside is connected only to water piping. Further, hydronic components such as plate heat exchanger, expansion tank and water pump are included in the package.

High Efficiency and Excellent Performance



User Convenience



High Intelligence



Easy Installation and Maintenance



Simplified Installation

Plate heat exchanger, expansion vessel and water pump are included in the outdoor unit and no need for refrigerant handling or F-gas qualifications, which simplify installation a lot. Furthermore, it can save lots of indoors space.



Outdoor Unit Specification

	Мо	uei			AHZ-044HCDS1	AHZ-080HCDS1	
	Power	Supply			AC10,22	0~240V/50Hz	
		IWT/OWT	Capacity(Min./Nom./Max.)	kW	1.85 / 4.40 /7.00	2.10/ 8.00 / 11.0	
	OAT (DB/WB)	30/35℃	COP (Nom.)	-	5.10	4.90	
	7/6℃	IWT/OWT	Capacity (Nom./Max.)	kW	4.40 / 6.00	8.00 / 9.00	
		47/55℃	COP (Nom.)	-	3.00	2.80	
Heating Operation		IWT/OWT	Capacity (Nom./Max.)	kW	4.40 / 5.00	5.80 / 7.30	
	OAT (DB/WB)	30/35℃	COP (Nom.)	-	3.26	3.14	
	-7/-8°C	IWT/OWT	Capacity (Nom./Max.)	kW	4.00 / 4.20	5.00 / 6.40	
		47/55℃	COP (Nom.)	-	1.97	1.94	
		IWT/OWT	Nominal Capacity	kW	4.40	6.50	
	OAT (DB/WB)	12/7℃	EER	-	4.00	3.35	
Cooling Operation	35/−℃	IWT/OWT	Nominal Capacity	kW	5.60	7.00	
		23/18°C	EER	-	5.60	5.10	
			SCOP	-	5.17	5.00	
	Water Outlet 35℃	Seasonal S	Space Heating Efficiency(η s)	%	204	197	
			Energy Rating	-	A+++	A+++	
Space Heating	Water Outlet 55°C		SCOP	_	3.47	3.50	
		Seasonal S	Space Heating Efficiency(η s)	%	136	137	
			Energy Rating	_	A++	A++	
	Norma	Normal Mode (Heating/Cooling)			47/47	50/47	
Sound Pressure*1			ating/Cooling)	dB(A) dB(A)	40/40	43/43	
oounarrooouno			ating/Cooling)	dB(A)	36/36	39/39	
Sound Power	-			dB(A)	61/61	64/61	
oound i onoi	Ind Power Normal Mode (Heating/Cooling) Condenser Fan Quantity			_	1	1	
Fan			Air Flow Rate		2700	2700	
Max. Running Current				m³/h	10.53	17.53	
	Recommended			A	16	20	
Outer Dimensions	Recommended	H×W×	D	mm	815×1270×340	815×1270×340	
Packing Dimensions		H×W×		mm	890×1440×440	890×1440×440	
	Net Weight			kg	88	88	
	Gross Weigh			kg	102	102	
			Turno	kg	R32		
Refrigerating Installation	Refrigeration Charge		Type Before Shipment	kg		1.21	
			or Ambient Temperature	°C(DB)	1.17 1.21		
	Heating			°C (BD)			
			et Water Temperature	°C(DB)	15~60 -25~40		
Operation Range	DHW		or Ambient Temperature et Water Temperature	°C (BD) J			
			or Ambient Temperature		<u>30~55(75*²)</u> 5~46		
	Cooling		•	°C(DB)		~22	
Nominal Water Flow	BA/T.	⊺an 30℃ / OWT: 3	k Water Temperature	°C m³/h	0.77	1.38	
Nominal Water FIOW			000 41:00				
	Min. Water Fl			m ³ /h	0.5	0.6	
	Pump Available Pr			kPa —	84	. 74	
A Class Pump		Number of S				s speed	
		Max. Input F		W	87	87	
		Connection		-		connection	
Water Pipes Connection		Shutdown V		mm (in.) mm (in.)		- G 1" (male)	
	Inlet Pipe Diameter				G 1" (female)		

Note:

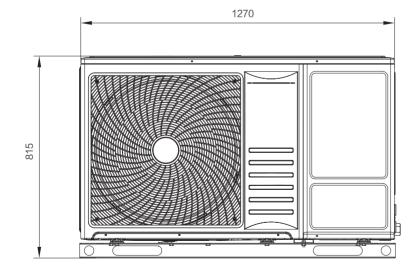
*1:The above noise values are measured in the anechoic chamber without reflected echo, therefore the impact of the reflected echo must be taken into consideration at the scene.
 *2:When there is an DHW electric heater mounted in the DHW tank, the setting temperature can reach 75°C.
 OAT: Outdoor ambient temperature; IWT: Inlet water temperature; OWT: Outlet water temperature
 The nominal heating and cooling capacities are based on the EN 14511 standard: Piping length 7.5 meters; Piping lift 0 meters.
 OAT: Outdoor ambient temperature; IWT: Inlet water temperature; OWT: Outlet water temperature.

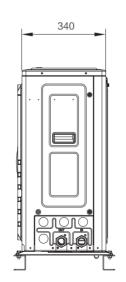
AIR TO WATER HEAT PUMP





Dimensions





Unit: mm

AIR TO WATER HEAT PUMP







Product Lineup Overview

Series	Hi-Aquasmart
Туре	Split
Diagram	
Refrigerant Type	R410A
Line-up	12.0/14.0/16.0kW
Application	
Energy Label Space Heating 35℃	A++
Benefit	Enhanced vapor injection Strong heating capacity under low ambient temp. Assembly various heat sources High-efficiency water pump





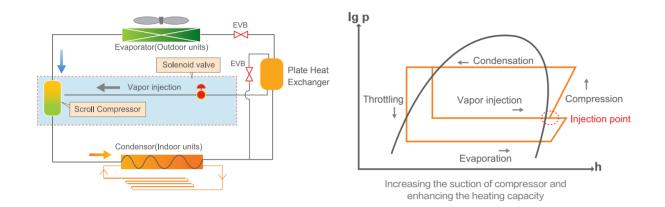
High-efficiency Air to Water Heat Pump 3 in 1 Solution

Hisense air to water heat pump system absorbs the free energy from outside atmosphere, which only consume less electricity to generate more heat energy. Hi-AquaSmart Series have better performance, high efficiency, high energysaving, less CO₂ emissions. This Series can be easy to install on new building or existing building. High efficient Hisense air to water heat pumps can obviously reduce the energy consumption of the building. In addition, it can work with a traditional heating source, such as oil or gas boiler.



Enhanced Vapor Injection

Hisense adopts vapor injection scroll compressor, which provides higher compression ratio, smoother oil supply and lower noise level.

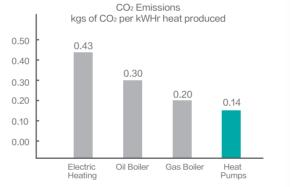


The vapor injection system and stepless inverter technique greatly improve the refrigerant cycle system. It effectively increases refrigerant flow through vapor injecting, thus substantially enhancing the heating capacity.

Less CO₂ Emissions

Heat Pump can significantly reduce CO2 emissions because it collects free energy from the air, and produces less CO2.

- ◆ 66% less than Electric Heating
- ◆ 50% less than Oil Heating
- ◆ 30% less than Gas Heating



High Efficient Water Pump (DC)

Hi-aquasmart Series is equipped with a high efficient DC(inverter) water pump, which can minimize energy consumption during operating time.

It has a better linear controllable for capacity output and wider adaptability for many application places compared with AC water pump.



Various Operation Modes

Multiple operation modes are optional to satisfy the personalized use habits of different users.



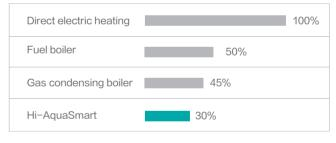
Economical

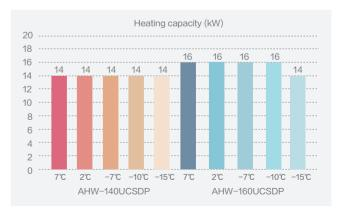
Compared to the other heating modes, such as electricity, gas, coal/oil, solar, and so on, the heat pump system is more efficient and the annual cost reduction is obvious.

Strong Heating Capacity Under Low Ambient

Hi-AquaSmart can maintain the strong heating capacity even under low ambient without electrical booster heater. For 14KW model, it can maintain the same nominal capacity at -15° C, and for 16KW model, it can maintain the same nominal capacity at -10° C without electrical booster heater.

Average annual running cost

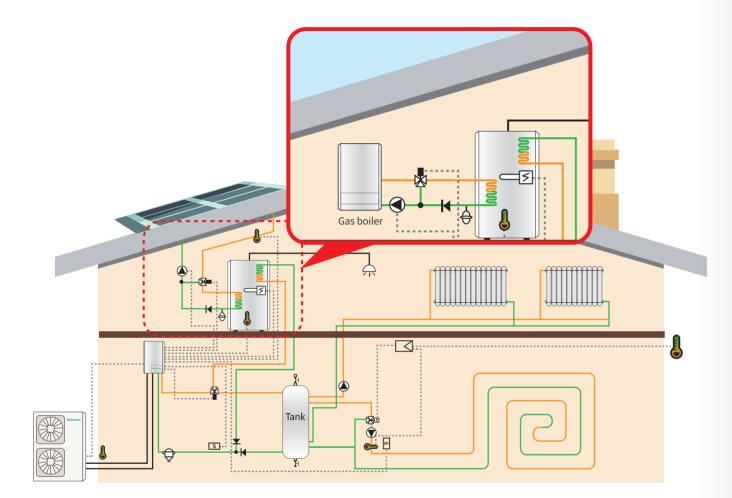






Assembly Various Heat Sources

Hi-AquaSmart is allowed to combine with existing boiler or solar, so undoubtedly Hi-AquaSmart will be the best alterna tive to traditional boiler system in old building, and also as a hot water back-up solution to the existing boiler. In case that one heating unit was not working due to some unforeseen problem, this system can ensure heating system no stopping.



Operation system

Temperature Sensor

Security Thermostat

• Underfloor heating

Regulator

Electric Heater

Water Pump

l

S

 \bigcirc

Low temperature radiators

Check Valve Motorized 2 ways Valve

Motorized 3 ways Valve

- Hi-aquasmart+solar/boiler(optional)

Domestic hot water

Ŷ	Decantation tank
1	

÷ Expansion tank **Outdoor Unit Specification**

Ou	tdoor unit		AHW-120UCSDP	AHW-140UCSEP	AHW-160UCSEP
Inc	door unit		AHM-160UXCSAPA3	AHM-160UXCSAPA3	AHM-160UXCSAPA3
Re	frigerant		R410A	R410A	R410A
Pov	ver supply			AC1Φ, 220~240V/50Hz	
Compressor			Twin rotary compressor	Scroll compressor with Vapor-injected	Scroll compressor with Vapor–injected
Condition 1 Ta7/6°C LWC35°C	Heating capacity	kW	12	14	16
(DT=5°C)	COP		4.10	4.84	4.74
Condition 2 Ta7/6°C LWC45°C	Heating capacity	kW	10.8	12.5	14.8
(DT=5°C)	COP		3.53	3.70	3.95
Cooling Ta35°C LWE18°C	Cooling capacity	kW	10.5	12	13.5
(DT=5°C)	EER		2.80	2.77	2.53
Dimensions	H×W×D	mm	800×950×370	1380×950×370	1380×950×370
	Heating	°C	-20~35	-20~35	-20~35
Operation Ambient Range	DHW	°C	-20~43	-20~43	-20~43
	cooling	°C	10~43	10~43	10~43
Heating Sound	pressure	dB(A)	54	51	52
Cooling Sound	pressure	dB(A)	53	50	51

Notes:

The cooling and heating performance in agreement with EN14511.

Heating condition: Outdoor Air Temperature 7°C DB/6°C DB, Inlet/Outlet water temperation 30°C/35°C. Cooling condition: Outdoor Air Temperature 35°C, Inlet/Outlet water temperation 12°C/7°C. Piping length:7.5 meter; Piping lift:0 meter

AIR TO WATER HEAT PUMP

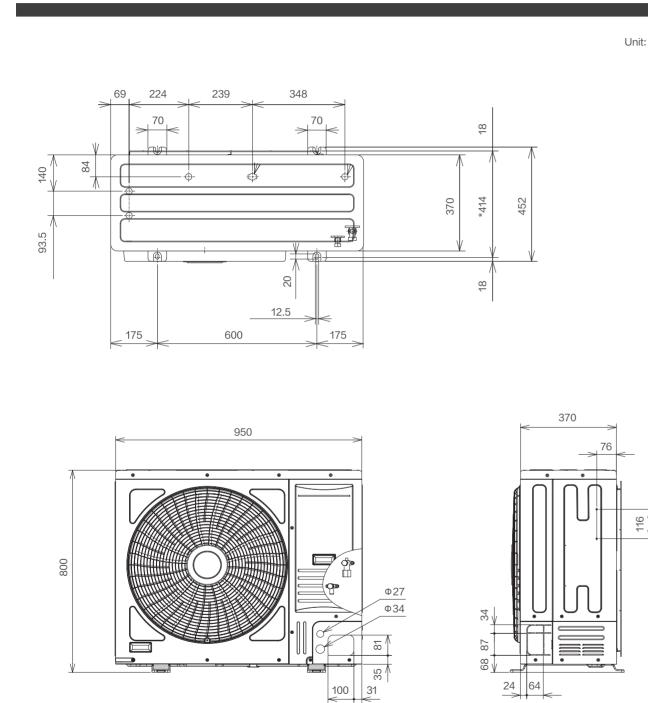




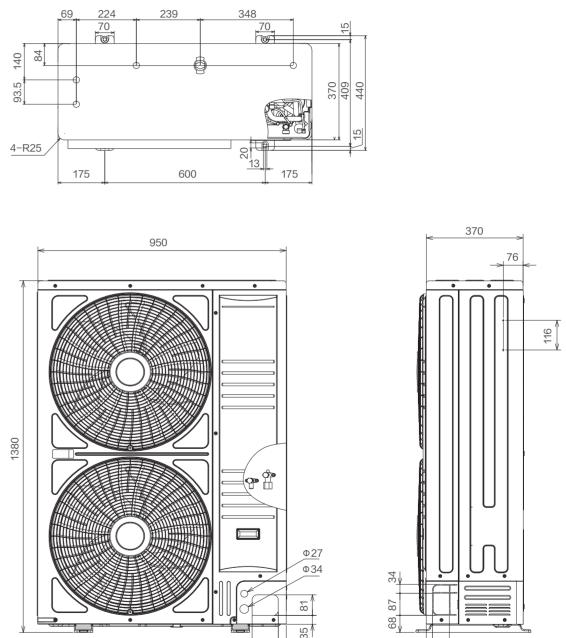
54

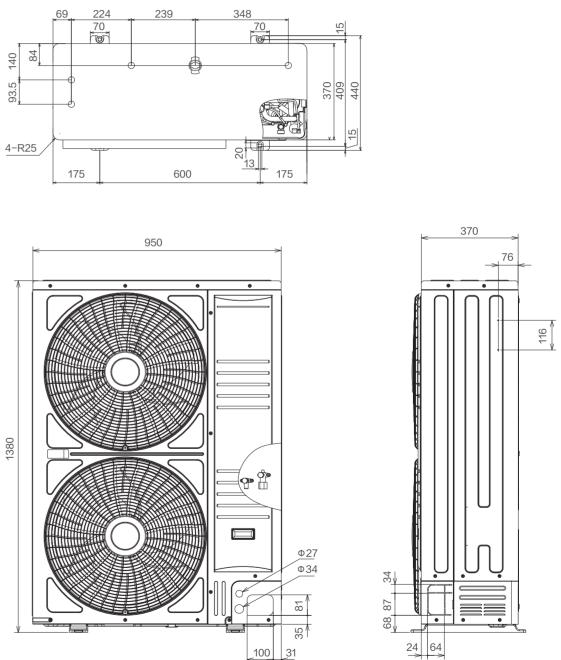


Dimensions



Unit: mm





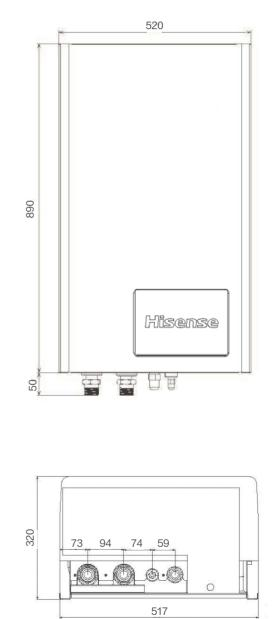
Dimensions

Unit: mm



Hydro Box Specification

	Capacity		AHM070UXCSAPA3	AHM-160UXCSAPA3			
Power s	Power supply		AC1¢,220~240V/50Hz				
Heating cap	Heating capacity kW		7	16			
Hot water ca	pacity	kW	7	16			
Power inp	out	kW	0.245	0.245			
Dimensions	H×W×D	mm	890×57	20×320			
Net Weig	lht	kg	55	58			
Heat Excha	Heat Exchanger		Plate heat exchanger				
	Heating	Ĵ	15~55	15~55			
Hot water temperature	DHW	ĉ	15~55	15~55			
	cooling	ĉ	5~25	5~25			
Sound pressu	re level	dB(A)	33	33			
Piping	gas	mm	9.53	9.53			
connections	liquid	mm	15.88	15.88			
Water pump	type		DC	DC			
water pump	brand		Grundfos	Grundfos			
Booster he	ating	kW	3	3			



Dimensions

Unit: mm

Accessories & Engineering Tools

Accessories



Ambient Temperature Sensor

HC-T-01M

Measure the outdoors ambient temperature in the area where the outdoor unit is installed.

Compatibility: R32 Split/Monobloc



Water Temperature Sensor

HTS-E1000A1

Water temperature sensor for pipeline, tank and hydraulic components

Compatibility: R32 Split/Monobloc



Wall Mount Temperature Sensor

HCT-S01E

Wall mounted room temperature sensor, with communication to heat pump system.

Compatibility: R32 Split/Monobloc



Room Thermostat

HSXE-VC04

Room thermostat for room temperature control, with communication to heat pump system. Compatibility : Split Heat Pump System

Compatibility: R32 Split/Monobloc



3-way Valve

HESE-3W25A

Valve to allow operation in heating/hot water

Compatibility: R32 Split/Monobloc



Colorful Touch Controller

HSXM-FE01

4" colorful touch controller with powerful functions, achieving two cycles setting, DHW setting and SWP setting.

Compatibility: R32 Split/Monobloc

*It's standard for Monobloc and optional for Split. In split system, if this controller is used, the controller built-in the hydro box should be inactived.

Engineering Tools

Hi-Therma Designer

Hi–Therma Designer is a specialized program for choosing Hisense ATW heat pump products, enabling an accurate and quick model selection for projects. It's an online tool for quick and easy access, and fully compatible with computer, tablet and smartphone. The user could open and edit the project at any time and anywhere.

User-friendly operation

This program provides a lot of pictures, schemas and explanations. With less input and choice, the user can get the proper selection quickly and easily.

CO₂ emission calculation

The user can calculate the CO₂ emission that can be reduced from conventional heating systems with other energy.

Selection comparison

Through this function, users can compare two different selections for one project, so as to get the best solution.

Report

A professional report with full information and quotation can be output to submit to clients. The user can select the part of full size report to make a short report.

https//:www.hitherma-designer.com



Energy consumption calculation

The software includes the build-in climate history data for hundreds of cities, which enabling easy load calculation. Furthermore, the user can calculate the annual energy consumption and efficiency.

Noise level assessment

The noise level to the closed house, such as neighbor's house, could be assessed with a simulation according to the outdoor unit installation.

Customization of accessories

The installer can input and customize the accessories which is used to buy locally.

